FULLERTON MARKETS* Your Committed Trading Partner

Deposit Funds (Cryptocurrencies Channel 2) Guide

Step 1

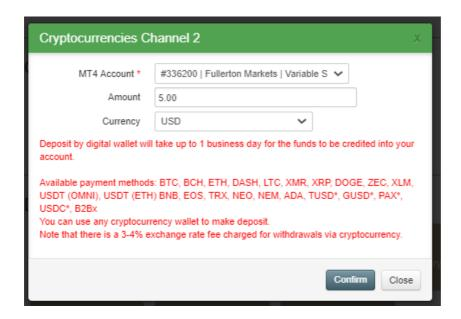
Select Cryptocurrencies Channel 2 under Digital Wallets.

Digital Wallets



Step 2

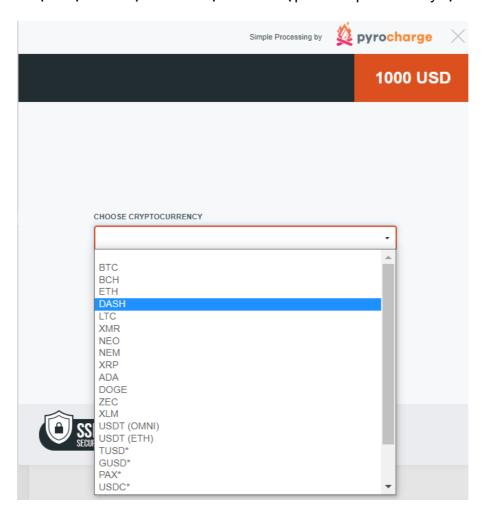
Input the amount that you want to deposit and select 'Confirm' followed by 'Pay'.



FULLERTON MARKETS*

Deposit Funds (Cryptocurrencies Channel 2) Guide

Step 3 Chọn loại tiền điện tử mà bạn muốn nạp và nhấp vào 'xử lý lệnh'.

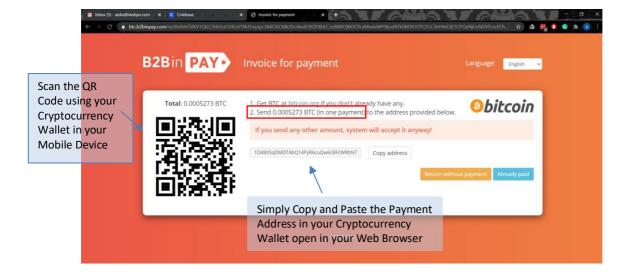


Step 4

Choose to either:

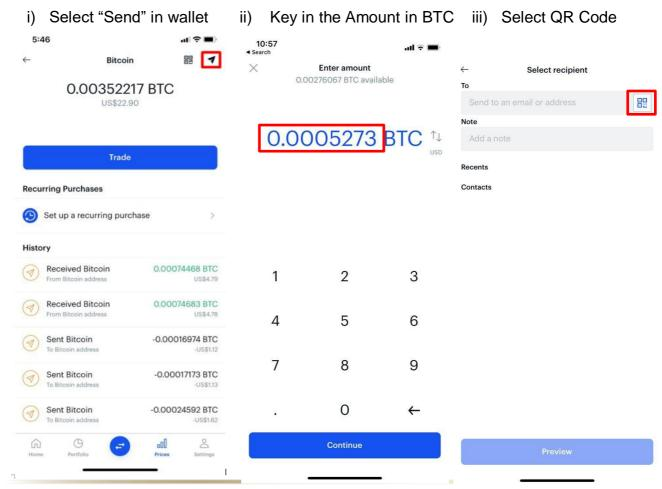
- Scan the QR code using your Cryptocurrency Wallet Application in your Smartphones or (Refer to Step 4.1)
- Copy the Payment Address in your Cryptocurrency Wallet (Refer to Step 4.2)





Step 4.1

Select "Send" Cryptocurrencies in wallet. Please note that the following illustrations varies between different Cryptocurrency Wallets being used.



Risk Disclosure: Trading foreign exchange on margin carries a high level of risk, and may not be suitable for all investors. The high degree of leverage can work against you as well as for you. Before deciding to trade foreign exchange you should carefully consider your investment objectives, level of experience and risk appetite. The possibility exists that you could sustain a loss of some or all of your initial investment and therefore you should not invest money that you cannot afford to lose. You should be aware of all the risks associated with foreign exchange trading, and seek advice from an independent financial advisor.

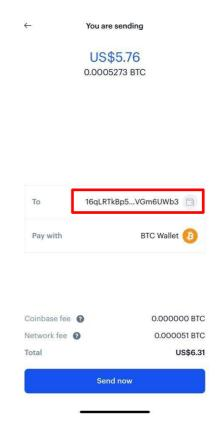
This report is provided as general market commentary and do not constitute investment advice. Fullerton Markets is not liable for any loss of profits, which may result from the use of this report.



iv) Camera will turn ON to capture the QR code shown on the screen.



v) This captures the address and you can select "Send now".



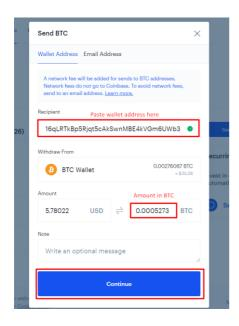
Risk Disclosure: Trading foreign exchange on margin carries a high level of risk, and may not be suitable for all investors. The high degree of leverage can work against you as well as for you. Before deciding to trade foreign exchange you should carefully consider your investment objectives, level of experience and risk appetite. The possibility exists that you could sustain a loss of some or all of your initial investment and therefore you should not invest money that you cannot afford to lose. You should be aware of all the risks associated with foreign exchange trading, and seek advice from an independent financial advisor.

FULLERTON MARKETS

Deposit Funds (Cryptocurrencies Channel 2) Guide

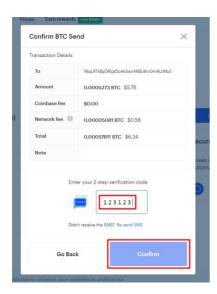
Step 4.2

Copy the Payment Address and key in the amount of BTC in your Cryptocurrency Wallet. Please note that the following illustrations varies between different Cryptocurrency Wallets being used.



Further verification will be needed to confirm the amount of BTC to send to that payment address. Once clicked on "Confirm", funds will be successfully sent.

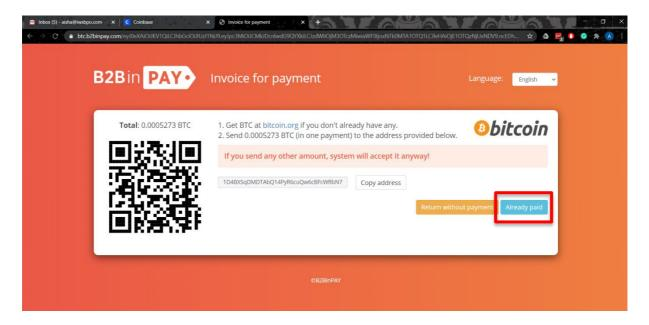




Step 5

Once you have successfully transferred the cryptocurrency, it will take around 10-15 minutes for the funds to be received. Successful transaction will STP into your MT4 Account.

You can click on "Already paid" button to go back to Suite.



Risk Disclosure: Trading foreign exchange on margin carries a high level of risk, and may not be suitable for all investors. The high degree of leverage can work against you as well as for you. Before deciding to trade foreign exchange you should carefully consider your investment objectives, level of experience and risk appetite. The possibility exists that you could sustain a loss of some or all of your initial investment and therefore you should not invest money that you cannot afford to lose. You should be aware of all the risks associated with foreign exchange trading, and seek advice from an independent financial advisor.

FULLERTON MARKETS'

Deposit Funds (Cryptocurrencies Channel 2) Guide

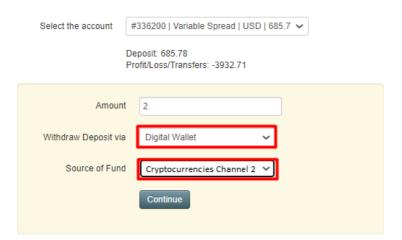
Deposit success

Your instructions have been received.	You will receive an email with confirmation once we process your request.	
Continue		

Below are the steps for withdrawal:

Step 1

Select an account to withdraw from and key in the amount. 'Withdraw Deposit via Digital Wallet' and 'Source of Fund' as Cryptocurrencies Channel 2'. Click Continue.



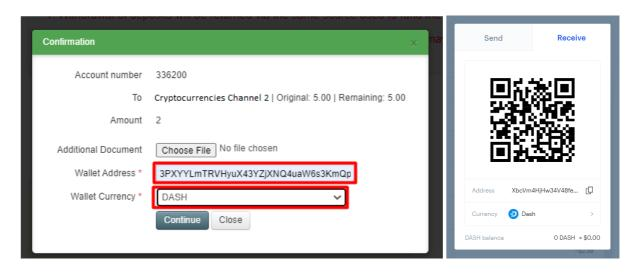
Step 2

Risk Disclosure: Trading foreign exchange on margin carries a high level of risk, and may not be suitable for all investors. The high degree of leverage can work against you as well as for you. Before deciding to trade foreign exchange you should carefully consider your investment objectives, level of experience and risk appetite. The possibility exists that you could sustain a loss of some or all of your initial investment and therefore you should not invest money that you cannot afford to lose. You should be aware of all the risks associated with foreign exchange trading, and seek advice from an independent financial advisor.

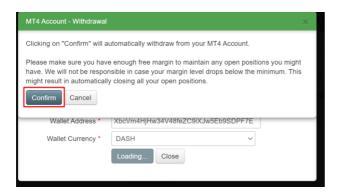


You will have to key in the Wallet Address of the Wallet currency that you choose to withdraw in. For example, you have to copy and paste the Wallet Address for DASH and indicate the Wallet Currency as DASH.

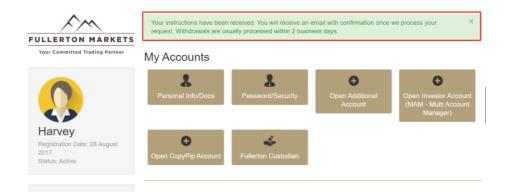
Click Continue.



Step 3Click "Confirm" to proceed with the withdrawal.







If you are experiencing any trouble logging in Cryptocurrencies Channel 2, please contact our support team through the "Live chat" or at support@fullertonmarkets.com.